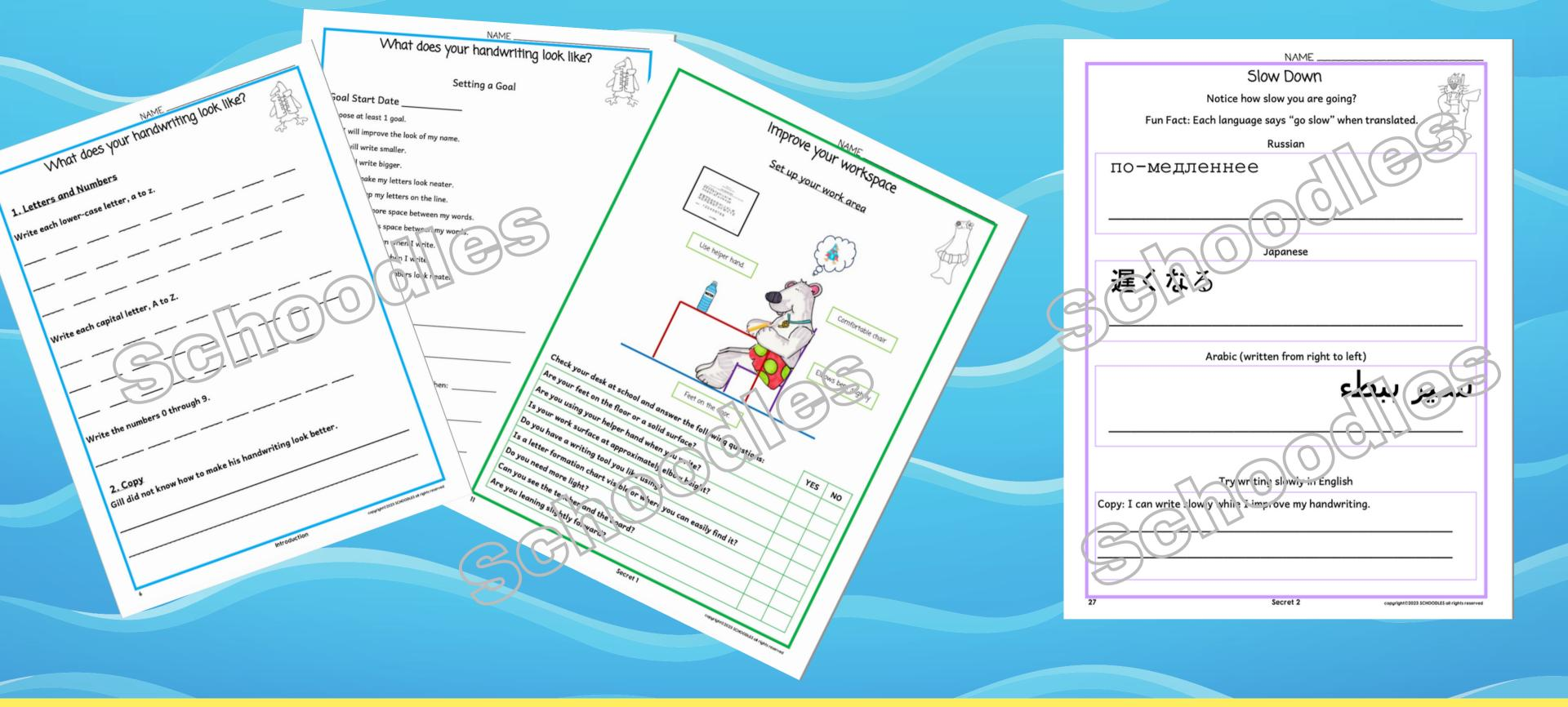


Correct legibility errors quickly with this cognitive-based approach.

SCROLL to take a look inside!



STUDENTS WILL LEARN 10 STRATEGIES TO IMPROVE THE LEGIBILITY OF THEIR WORK.

12 Engaging Chapters


Over 50 Actvities!


Student Centered Learning

Grab and Go!

Proven Student Success

Features





Several ways for students to track progress

Choose at land 1 goal. This veek I will:

p it less space between my words

ow down when I write.

Monday

Tuesday

Wednesday

Thursday

Saturday

Sunday

Total

Friday

keep my letters the same size.

plit n ore space between my words.

of minutes

Check Your VVcrk

Letters formed neatly

No sinvers or floaters

Even across the top Maintain letter size

Proper spacing

Monday

Tuesday

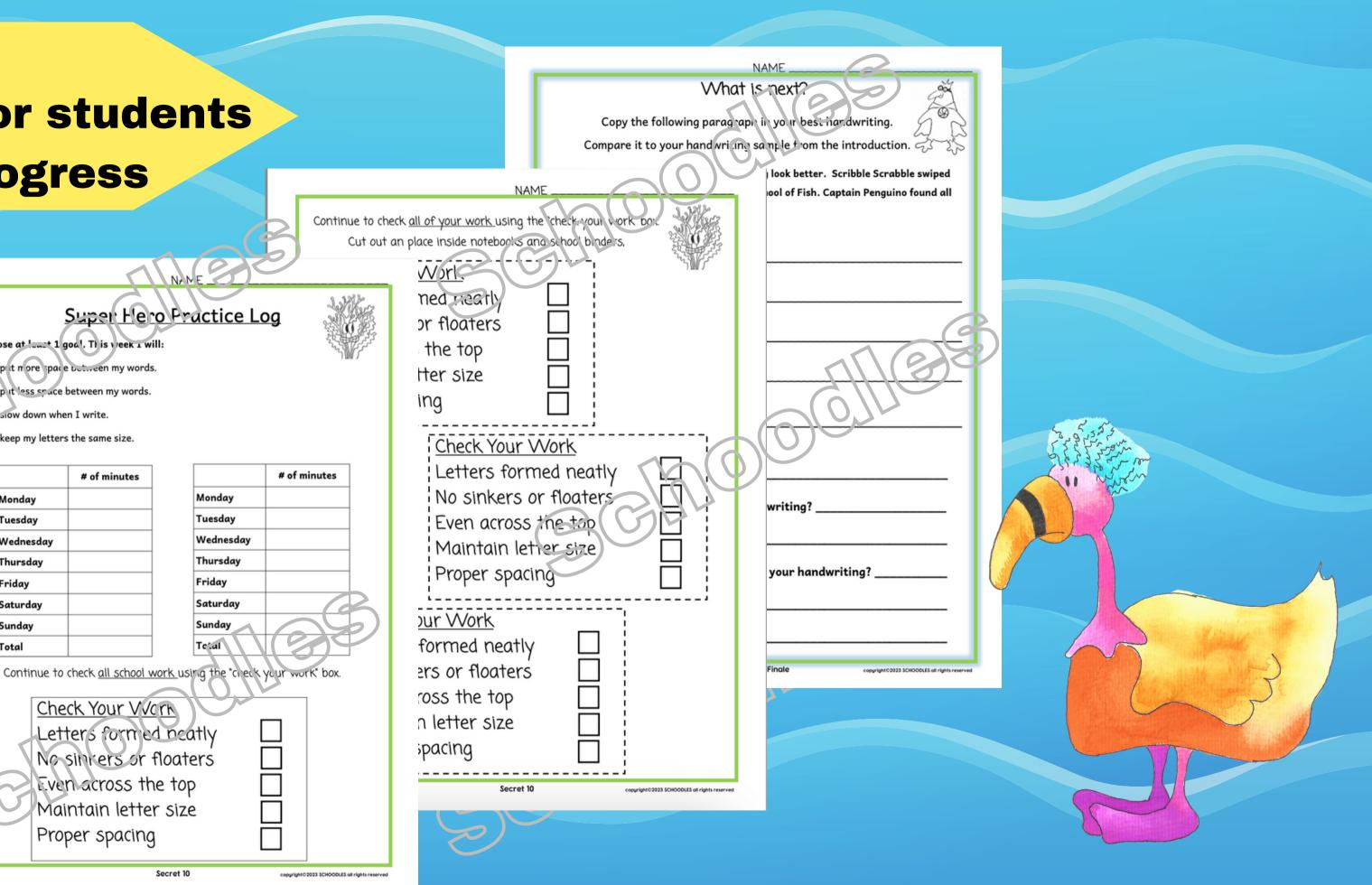
Thursday

Saturday

Sunday

Friday

Wednesday



Appropriate for :

Occupational Therapists



Home Schoolers

Teachers



Reviews....

Great match for me. I am a 5th grade kid and it is so enjoyable. My parents are impressed with my handwriting. -Student

*I am thoroughly enjoying using your legibility program within my OT sessions. I am also working with a few teachers to use this as the curriculum within a Writer's Club, starting next year. -Occupational Therapist

*My 4th grader couldn't wait to see what happened next in the story AND his handwriting improved greatly! Thank you! -Parent